Pillowcase

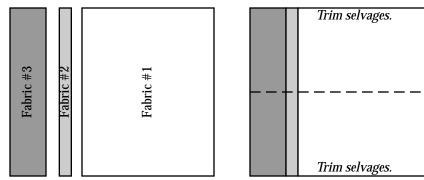
Finished Size: Standard 21" x 31" *Fits standard pillow size: 20" x 26"*

Fabric Requirements 3/4 yard Fabric #1 for main pillowcase 1/8 yard Fabric #2 for narrow trim 1/3 yard Fabric #3 for hemmed edge

Cutting the Fabric Fabric #1 for main pillowcase: 1 strip 26-1/2" x width of fabric Fabric #2 for narrow trim: 1 strip 1-1/2" x width of fabric Fabric #3 for hemmed edge: 1 strip 9-1/2" x width of fabric

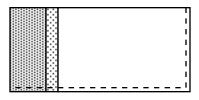
Assembly

1. Using a 1/4" seam allowance, stitch together fabric strips #1, #2, and #3. Press seams toward fabric #2. Trim selvage edges.

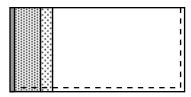



2. Fold in half (right sides together).

Using 1/4" seam allowance, stitch layers together along two sides. Serge or zig zag edges.



3. At open end, fold in 1/4" to wrong side; press. Fold in again to wrong side, covering seams; press. Pin. Hand stitch hem.





4. Turn pillowcase right side out. Top stitch.

